

MCX-STH

3G SDI to HDMI Converter



Manual Number: 151226

SAFETY INSTRUCTIONS

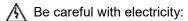
Please review the following safety precautions. If this is the first time using this model, then read this manual before installing or using the product. If the product is not functioning properly, please contact your local dealer or Aurora for further instructions.



The lightning symbol in the triangle is used to alert you to the presence of dangerous voltage inside the product that may be sufficient to constitute a risk of electric shock to anyone opening the case. It is also used to indicate improper installation or handling of the product that could damage the electrical system in the product or in other equipment attached to the product.



The exclamation point in the triangle is used to alert you to important operating and maintenance instructions. Failure to follow these instructions could result in injury to you or damage to the product.



- Power outlet: To prevent electric shock, be sure the electrical plug used on the product power cord
 matches the electrical outlet used to supply power to the Aurora product. Use only the power adapter
 and power connection cables designed for this unit.
- Power cord: Be sure the power cord is routed so that it will not be stepped on or pinched by heavy items.
- **Lightning**: For protection from lightning or when the product is left unattended for a long period, disconnect it from the power source.
 - ⚠ Also follow these precautions:
- **Ventilation**: Do not block the ventilation slots if applicable on the product or place any heavy object on top of it.

Blocking the air flow could cause damage. Arrange components so that air can flow freely. Ensure that there is adequate ventilation if the product is placed in a stand or cabinet. Put the product in a properly ventilated area, away from direct sunlight or any source of heat.

- Overheating: Avoid stacking the Aurora product on top of a hot component such as a power amplifier.
- Risk of Fire: Do not place unit on top of any easily combustible material, such as carpet or fabric.
- Proper Connections: Be sure all cables and equipment are connected to the unit as described in this
 manual.
- Object Entry: To avoid electric shock, never stick anything in the slots on the case or remove the cover.
- Water Exposure: To reduce the risk of fire or electric shock, do not expose to rain or moisture.
- Cleaning: Do not use liquid or aerosol cleaners to clean this unit. Always unplug the power to the
 device before cleaning.
- ESD: Handle this unit with proper ESD care. Failure to do so can result in failure.

FCC

This device complies with Part 15 of the FCC Rules. Operation is subject to the following two conditions:

- (1) This device may not cause harmful interference.
- (2) This device must accept any interferences received, including interference that may cause undesired operation.





Trademarks

All trademarks in this document are the properties of their respective owners.

TABLE OF CONTENTS

PACKAGE CO	NTENTS	1
INTRODUCTIO	N	2
Features		2
Front & Rear	Panel	3
	Diagram	
	PIN DEFINITION	
APPENDIX 1	Troubleshooting	6
	Technical Specifications	
	Warranty	
		_

PACKAGE CONTENTS

Please make sure the following items are included within your package. Contact your dealer if any items are missing or damaged.

- MCX-STH x 1
- USB Power Cable x 1
- 5V USB Style Power Wall Adapter x 1

Note: Go to www.auroramultimedia.com for latest manual and firmware

INTRODUCTION

About

The MCX-STH is a 3G SDI to HDMI converter capable of converting resolutions up to 1080p. Power can be supplied from the included wall supply or a USB port allowing cleaner cabling and installation.

Features

- ♦ 3G SDI to HDMI Conversion
- ◆ Resolution up to 1080p
- ◆ Support 225MHz/2.25Gbps per channel (6.75Gbps all channel) bandwidth

^{*} Refer to Technical Specifications Section.

Front & Rear Panel





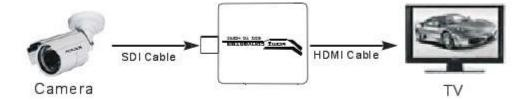
1. **SDI**: Input BNC 3G SDI connection

2. HDMI Out: HDMI output connection for display

3. USB Power: Mini USB connector for 5V USB power

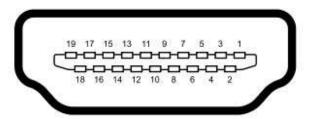
4. Power Switch: On/Off switch for the unit

Connection Diagram



CONNECTOR PIN DEFINITION

HDMI



Type A (Receptacle) HDMI

Pin 1 TMDS Data2+	Pin 8	TMDS Data0 Shield	Pin 15	SCL
Pin 2 TMDS Data2 Shield	Pin 9	TMDS Data0-	Pin 16	SDA
Pin 3 TMDS Data2-	Pin 10	TMDS Clock+	Pin 17	DDC/CEC Ground
Pin 4 TMDS Data1+	Pin 11	TMDS Clock Shield	Pin 18	+5 V Power
Pin 5 TMDS Data1 Shield	Pin 12	TMDS Clock-	Pin 19	Hot Plug Detect
Pin 6 TMDS Data1-	Pin 13	CEC		
Pin 7 TMDS Data0+	Pin 14	Reserved (N.C. on device)		

APPENDIX 1 Troubleshooting

Problem	Solution		
No Video Signal.	 a. Check that the power plug is properly inserted into a functioning power outlet. b. Make certain power switch is on. c. Make certain destination is on d. Make certain video output signal does not exceed 1080p 		

APPENDIX 2 Technical Specifications

Model Name	MCX-STH	
Technical		
Signal Input	SD-SDI, HD-SDI, 3G-SDI	
SDI Data Rate	270Mb/s, 1.485Gb/s, 2.97Gb/s	
Output Video	HDMI signal	
DTV/HDTV (24/25.50/60Hz)	480i/576i/480p/576p/720p/1080i/1080p	
Input SDI Distance	25m (75ft)	
Input HDMI Distance	10m (30ft)	
Mechanical		
Housing	Plastic	
Dimensions [L x W x H]	60.5 x 54 x 20.5mm [2.38" x 2.13" x .807"]	
Weight	42g [1.48 oz]	
Power supply	5V 2A DC	
Power consumption	5 Watts [max]	
Operation temperature	0~70°C [32~158°F]	
Storage temperature	-10~80°C [14~170°F]	
Relative humidity	5~90% RH [no condensation]	

Specifications subject to change without notice.

APPENDIX 3 Warranty

Limited 3 Year Warranty

Aurora Multimedia Corp. ("Manufacturer") warrants that this product is free of defects in both materials and workmanship for a period of 3 years as defined herein for parts and labor from date of purchase. This Limited Warranty covers products purchased in the year of 2009 and after. Motorized mechanical parts (Hard Drives, DVD, etc), mechanical parts (buttons, doors, etc), remotes and cables are covered for a period of 1 year. Touch screen displays are covered for 1 year; touch screen overlay components are covered for 90 days. Supplied batteries are not covered by this warranty. During the warranty period, and upon proof of purchase, the product will be repaired or replaced (with same or similar model) at our option without charge for parts or labor for the specified product lifetime warranty period.

This warranty shall not apply if any of the following:

- A. The product has been damaged by negligence, accident, lightning, water, act-of-God or mishandling; or,
- B. The product has not been operated in accordance with procedures specified in operating instructions: or,
- C. The product has been repaired and or altered by other than manufacturer or authorized service center; or,
- D. The product's original serial number has been modified or removed: or,
- E. External equipment other than supplied by manufacturer, in determination of manufacturer, shall have affected the performance, safety or reliability of the product.
- F. Part(s) are no longer available for product.

In the event that the product needs repair or replacement during the specified warranty period, product should be shipped back to Manufacturer at Purchaser's expense. Repaired or replaced product shall be returned to Purchaser by standard shipping methods at Manufacturer's discretion. Express shipping will be at the expense of the Purchaser. If Purchaser resides outside the contiguous US, return shipping shall be at Purchaser's expense.

No other warranty, express or implied other than Manufacturer's shall apply.

Manufacturer does not assume any responsibility for consequential damages, expenses or loss of revenue or property, inconvenience or interruption in operation experienced by the customer due to a malfunction of the purchased equipment. No warranty service performed on any product shall extend the applicable warranty period. This warranty does not cover damage to the equipment during shipping and Manufacturer assumes no responsibility for such damage.

www.auroramultimedia.com

Aurora Multimedia Corp.

205 Commercial Court Morganville, NJ 07751

Phone: 732-591-5800 Fax: 732-591-6801